
How To Design Creative And Comprehensive Homeschool Curriculum

The Ultimate Guide

Homeschooling is a wonderful way to provide your child with a personalized education that meets their individual needs and interests. But designing a homeschool curriculum can be a daunting task, especially if you're new to homeschooling.



Home Learning Year by Year, Revised and Updated: How to Design a Creative and Comprehensive

Homeschool Curriculum by Rebecca Rupp

★ ★ ★ ★ ★ 4.7 out of 5 Language : English File size : 1414 KB Text-to-Speech : Enabled Screen Reader : Supported Enhanced typesetting: Enabled X-Ray : Enabled Word Wise : Enabled Print length : 536 pages



This guide will walk you through everything you need to know about designing a creative and comprehensive homeschool curriculum, from planning and choosing materials to assessment and record-keeping.

Table of Contents

Planning Your Curriculum

- Choosing Curriculum Materials
- Assessing Student Learning
- Record-Keeping
- Additional Resources

Planning Your Curriculum

The first step in designing a homeschool curriculum is to plan what you want to teach your child. This will involve considering your child's age, interests, and learning style.

Once you have a general idea of what you want to teach, you can start to develop a more detailed plan. This plan should include the following:

- The subjects you will cover
- The specific topics you will teach within each subject
- The resources you will use
- The activities you will use to engage your child
- The assessment methods you will use

Choosing Curriculum Materials

There are a wide variety of curriculum materials available for homeschoolers. When choosing materials, it is important to consider your child's age, interests, and learning style.

Here are some factors to consider when choosing curriculum materials:

- Age appropriateness: The materials should be appropriate for your child's age and developmental level.
- Interest: The materials should be engaging and interesting to your child.
- Learning style: The materials should be compatible with your child's learning style.
- Quality: The materials should be well-written and accurate.
- Cost: The materials should be affordable for your family.

Assessment

Assessment is an important part of homeschooling. It allows you to track your child's progress and make sure that they are learning what they need to know.

There are a variety of assessment methods that you can use, such as:

- Formal assessments: These are standardized tests that are used to measure student achievement.
- **Informal assessments:** These are more flexible assessments that can be used to assess a variety of skills and knowledge.
- Portfolio assessments: These are collections of student work that can be used to assess progress over time.

Record-Keeping

Record-keeping is an important part of homeschooling. It allows you to track your child's progress and document their educational experiences.

The following are some of the records that you should keep:

- Curriculum plan: This is the plan that you developed for your child's education.
- Attendance records: These records show the days and hours that your child attended school.
- Assessment records: These records show your child's progress over time.
- Portfolio: This is a collection of your child's work that can be used to assess their progress over time.

Additional Resources


There are a number of resources available to help you design and implement a homeschool curriculum. Here are a few of the most helpful:

- Homeschool Legal Defense Association (HSLDA): HSLDA is a nonprofit organization that provides legal advice and support to homeschoolers.
- National Home Education Research Institute (NHERI): NHERI is a research organization that provides information and resources on homeschooling.
- Association of Christian Home Educators (ACHE): ACHE is a Christian organization that provides support and resources to homeschoolers.

Designing a homeschool curriculum can be a challenging but rewarding task. By following the steps outlined in this guide, you can create a


curriculum that will meet your child's individual needs and interests.

Remember, the most important thing is to provide your child with a well-rounded education that will prepare them for success in life.




Home Learning Year by Year, Revised and Updated: How to Design a Creative and Comprehensive

Homeschool Curriculum by Rebecca Rupp







Critical Thinker's Guide to Media Bias and Political Propaganda: Uncover the Truth and Make Informed Decisions

In a world awash with information, it has become increasingly difficult to separate truth from fiction. Media bias and political propaganda are pervasive, threatening the...



Achieve Focus, Presence, and Enlightened Leadership: A Comprehensive Guide

In today's fast-paced, demanding world, leaders are constantly faced with overwhelming responsibilities, distractions, and stress. To navigate...